

PROTECT

YOUR CAPITAL INVESTMENT



WITH BEA'S IS40/IS40XL INDUSTRIAL SENSORS





▶ PROVEN TECHNOLOGIES

Active infrared and microwave technologies work together to provide accurate presence and motion detection in front of the door.







► SUPERIOR COVERAGE

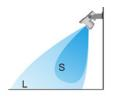
The IS40 provides 40 points of detection which can be configured in multiple pattern sizes and multiple heights.



DURABILITY FOR TOUGH ENVIRONMENTS

The accurate directional motion detection helps to improve traffic flow and reduce door cycles while the infrared pattern provides protection for the door and surrounding area. This includes a weatherproof (NEMA 4) housing for use indoors and outdoors

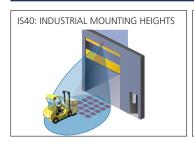


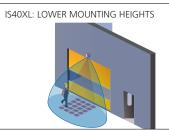


MINIMAL INSTALLATION & MAINTENANCE

The IS40 replaces labor intensive inductive loops with an easy-to-mount overhead installation. All adjustments are made using BEA's standard remote control from the ground.

APPLICATIONS



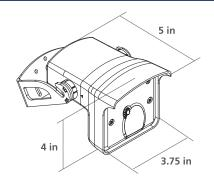




TECHNICAL SPECIFICATIONS

Microwave Doppler Radar	Active Infrared
Green (Activation Relay)	Red (Presence Relay)
24.150 GHz	875 nm
< 5 mW / cm ²	< 250 mW / m ²
Motion	Presence
156 in × 198 in 156 in × 78 in	120 in × 120 in 90 in × 90 in
0.5 s – 9 s	0.5 s
2 in/s in sensor axis	0 in/s
−8° − 22° (Relative to sensor face)	15° – 45°
12 – 24 VAC ±10% 12 – 24 VDC +10% / –3%	
50 – 60 Hz	
< 3.5 W	
2 relays (free of potential change-over contact)	
42 VAC / VDC 1 A (resistive) 30 W (DC) / 48 VA (AC)	
96 in – 192 in (8 ft – 16 ft) 78 in – 138 in (6.5 – 11.5 ft)	
–22 °F – 140 °F	
3.75 in (W) × 4 in (H) × 5 in (D)	
ABS & Polycarbonate	
360 in (30 ft)	
NEMA 4 / IP65	
R&TTE: 1999 / 5 / EC;	
	Green (Activation Relay) 24.150 GHz < 5 mW / cm² Motion 156 in × 198 in 156 in × 78 in 0.5 s – 9 s 2 in/s in sensor axis -8° – 22° (Relative to sensor face) 12 – 24 VAC ±10% 12 – 24 VDC +10% / –3% 50 – 60 Hz < 3.5 W 2 relays (free of potential cl 42 VAC / VDC 1 A (resistive) 30 W (DC) / 48 VA (AC) 96 in – 192 in (8 ft – 16 ft) 78 in – 138 in (6.5 – 11.5 ft -22 °F – 140 °F 3.75 in (W) × 4 in (H) × 5 in ABS & Polycarbonate 360 in (30 ft) NEMA 4 / IP65

DIMENSIONAL DRAWINGS



RELATED PRODUCTS



10IS40 MOTION & PRESENCE SENSOR



10IS40XL **EXTRA-LOW MOTION** & PRESENCE SENSOR



10IS40P PRESENCE SENSOR



10INDBRACKET INDUSTRIAL MOUNTING BRACKET



10MINIBRACKET SHORT ADJUSTABLE MOUNTING BRACKET



10SPOTFINDER INFRARED **SPOTFINDER**



10REMOTE BEA UNIVERSAL REMOTE CONTROL

www.BEAinc.com © 2017 BEA, Inc. All rights reserved.

IS40 / IS40XL

MOTION & PRESENCE SENSOR SERIES FOR INDUSTRIAL DOORS

BEA, Inc. RIDC Park West 100 Enterprise Drive

Customer Service: 800.523.2462 Pittsburgh, PA 15275-1213 Technical Support: 800.407.4545



